


MacBook Pro 13" Unibody Mid 2009 AirPort Connectors Replacement

Prereq only.

Written By: Walter Galan



INTRODUCTION


Prereq only.




TOOLS:

• Spudger (1)

Step 1 — AirPort Connectors





 Use the tip of a spudger to pry both AirPort antenna connectors out of their sockets on the AirPort board.

♠ Be careful not to break the sockets off the AirPort board.

To reassemble your device, follow these instructions in reverse order.