

Trio Stealth-Mini Battery Replacement

How to replace the battery in a Trio Stealth Mini.


Written By: Damon Myers




INTRODUCTION

A common issue with smart devices is a faulty battery. This guide goes through the steps needed to replace the battery of a Trio Stealth-Mini.

Step 1 — Battery





Locate the indentation at the bottom of the device.

Step 2








Pull on the indentation and take off the casing of the device.

Step 3





Remove the faulty battery and insert a replacement in its slot.

To reassemble your device, follow these instructions in reverse order.